

## COMPARATIVE STUDY OF ANTIOXIDANT ACTIVITIES OF CULTIVATED AND WILD GANODERMA LUCIDUM (W. CURT. FR.) P. KARST APHYLLOPHOROMYCETIDEAE FROM NORTH WESTERN INDIAN HIMALAYAS

## K. K. MISHRA\*, R. S. PAL, R. ARUNKUMAR AND J. C. BHATT

ABSTRACT

ICAR-Vivekananda Institute of Hill Agriculture, Almora - 263 601, Uttarakhand, INDIA e-mail: mishrakkpatho@gmail.com

KEYWORDS Antioxidant activities Cultivated Ganoderma lucidum Uttarakhand Wild

**Received on :** 11.09.2014

Accepted on : 28.12.2014

\*Corresponding author

## INTRODUCTION

Ganoderma lucidum (W. Curt. Fr.) P. Karst. is one of the most popular mushrooms known in Oriental medicine (Wasser, 2005). It is well known for its use as a remedy for many types of diseases and has a number of pharmaceutical effectsimmuno-modulating, antiinflammatory, anti-cancerous, hypolipidemic, antihypertensive, wound healing, anti-aging, hypoglycemic and anti-ulcer (Chang and Buswell, 1999; Liu, 1999; Zhou and Gao, 2002). It is known to contain various compounds, which can be categorized as water soluble, organic soluble and volatile compounds. The major compounds are proteins, polysaccharides, amino acids and terpenoids, each having their own outstanding medicinal and health effects (Mattila et al., 2002; Pochanavanich, 2002; Wang et al., 2002). A number of products prepared from G. lucidum are sold throughout the world as dietary supplements. The estimated global turnover of G. lucidum products was approximately \$150 million with 175,000 distributors in 2011 (www.google.com/ Organo gold review, 2012). The global production of this mushroom was about 4900-5000 tons in 2002, of which 3800 tons were produced in China. Many countries like Malaysia, China and the United States (Stamets, 2005) have developed technologies for the cultivation of this mushroom. In India, market for G. lucidum based nutraceuticals is growing very rapidly and has crossed Rs. 100 crores annually through imports from Malaysia and China (Rai, 2008). The mushroom has very large climatic

effects have been isolated from *G. lucidum*. The fruiting bodies collected from tree trunk of *Dalbergia sissoo* was identified and isolated using 2.0% Malt-Extract Agar (MEA) medium and mushroom was cultivated over the substrate wheat straw. Fruiting bodies were analyzed for different phytochemicals and antioxidant activities. The findings indicated that cultivated *G. lucidum* contained higher phenolics (28.27 mg GAE/g dry wt.) in comparison to wild (24.21 mg GAE/g dry wt.) mushroom fruiting body. Results also showed higher radical scavenging activity on DPPH (10-81.21%) and ABTS (29.34-99.45%), FRAP (98.17-382.01), total antioxidant activity (167.24-375.74), reducing power (0.10-0.40) and metal chelating activity (39.37-75.0%) in cultivated isolate. All the activities were found to be increased with increase in concentration both in cultivated and wild *G. lucidum*. In general cultivated isolate had higher antioxidant activities in comparison to wild one.

Ganoderma lucidum is a high value medicinal mushroom. Many active substances with immuno-modulating

diversity and occurs in natural habitat of temperate to tropical regions of the world. Uttarakhand, a hill state of India, is gifted with a rich medicinal mushroom flora that includes *Ganoderma, Cordyceps* and *Auricularia* (Singh et al., 2007a). The major aspect of *G. lucidum* products is to inhibit reactive oxygen species (ROS). The scavenging of free radicals is the prime factor for controlling degenerative or pathological process of various serious ailments in the human body, such as aging, cancer, Alzheimer's disease, heart diseases, neurodegenerative disorders, atherosclerosis, cataracts, and inflammation.

Antioxidant properties of several specialty and edible mushrooms have been studied earlier (Mau *et al.*, 2002; Singh *et al.*, 2007b; Babu and Rao, 2013; Mishra *et al.*, 2013). There has been no report on antioxidant activities of cultivated *Ganoderma lucidum* grown under North-Western Indian Himalayan conditions. The paper deals with comparison of antioxidant properties viz. total phenolics, total antioxidant activity, reducing power, scavenging effects on radicals, and metal chelating activity of cultivated and wild *G. lucidum* isolates.

#### MATERIALS AND METHODS

#### Sample preparation

The fruiting bodies of Ganoderma lucidum was collected from tree trunk of Dalbergia sissoo, VPKAS experimental farm,

Hawalbagh, Almora (1250 m MSL), Uttarakhand, India during rainy season, identified and isolated using 2.0% Malt-Extract Agar (MEA) medium. The mushroom was cultivated over the substrate wheat straw as per standard methodology of Mishra and Singh (2008). The mushrooms cultivated on wheat straw were harvested, washed thoroughly under running tap water to remove adhering wheat straw and cut into small pieces. Sliced mushrooms were subjected to dry. The dried mushrooms were stored in sealed plastic container in a cool place until further analysis of different phytochemicals and antioxidant activities.

#### Extraction of mushroom samples

Mushroom sample (1.5 g) was extracted by stirring with 20 mL methanol at 25C°, 150 rpm/min for 12 h and filtered through Whatman filter paper No. 1. The extraction was repeated again as described earlier. The extracts were mixed, filtrated and diluted upto final volume of 50 ml with methanol. The extract solution stored in amber bottles at 4C° served as the working solution (30 mg/mL) for determination of total phenolics and antioxidant activity.

### Determination of total polyphenol

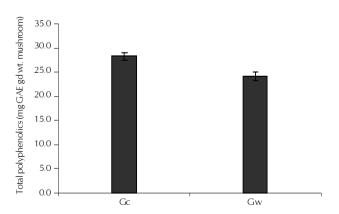
Total polyphenol (TPP) in the mushroom samples was estimated by a colorimetric assay, based on procedures described by Singleton and Rossi with some modifications (Singleton and Rossi, 1965). Gallic acid was used to calculate the standard curve (1-80  $\mu$ g/mL). The results were mean values  $\pm$  standard error and expressed as mg of gallic acid equivalent (GAE)/g dry weight of mushroom.

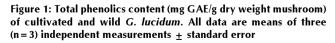
## Determination of radical scavenging activity on DPPH

Radical scavenging activity (RSA) on DPPH (2, 2-diphenyl-1picrylhydrazyl) was determined by measuring the decrease in absorbance of methanolic DPPH solution at 515 nm in the presence of the extract (Brand-Williams *et al.*, 1995) with some modifications. Radical scavenging activity was calculated as a percentage of DPPH discoloration by the equation:

RSA on DPPH (%) = [(A<sub>control</sub> – A<sub>sample</sub>)/ (A<sub>control</sub>)] × 100

Where,  $A_{sample}$  is the absorbance of the solution recorded during addition of extract/reference at a particular level, and  $A_{control}$  is the absorbance of the DPPH solution without addition





#### of extract.

## Determination of radical scavenging activity on ABTS

The radical scavenging activity (RSA) on ABTS [2,22 -azinobis-(3-ethylbenzothiazoline-6-sulfonic acid)] was determined by measuring the decrease in absorbance of methanolic ABTS solution at 745 nm in the presence of the extract (Arnao *et al.*, 2001). The percentage inhibition was calculated by the equation:

RSA on ABTS (%) =  $[(A_{control} - A_{sample})/(A_{control})] \times 100$ 

Where,  $A_{sample}$  is the absorbance of the solution recorded during addition of extract/reference at a particular level and  $A_{control}$  is the absorbance of the ABTS solution without addition of extract.

## Determination of ferric reducing antioxidant power (FRAP)

The FRAP assay was done according to the method of Benzie and Strain (1996) with some modifications. The FRAP value was determined by plotting a standard curve obtained by addition of ferrous sulfate heptahydrate (Merck, Darmstadt, Germany) to the FRAP reagent. The results were expressed in  $\mu$ M equivalent to FeSO<sub>4</sub>.7H<sub>2</sub>O as FRAP value.

#### Determination of total antioxidant activity

The total antioxidant activity of mushroom extracts was estimated using the phosphomolybdenum method (Prieto et *al.*, 1999) based on the reduction of Mo (VI) to Mo (V) by the sample analyte and subsequent formation of specific green phosphate /Mo (V) compounds. A standard curve of trolox (10-100ìM) was prepared and total antioxidant activity was expressed as ìM trolox equivalent.

## Reducing power assay

The reducing power (RP) was determined according to the standard methodology (Huda-Faujan et al., 2009). The absorbance was measured at 700 nm; higher absorbance indicates higher reducing power.

#### Determination of metal chelating activity

The chelating of ferrous ions by mushroom extract was determined by the modified method (Dinis *et al.*, 1994). The metal chelating activity (MCA) was calculated according to the following equation:

Metal chelating activity (%) =  $[(A_{control} - A_{sample})/(A_{control})] \times 100$ Where,  $A_{sample}$  is the absorbance of the solution recorded during addition of extract at a particular level and  $A_{control}$  is the absorbance of the FeCl<sub>2</sub> and ferrozine solution without addition of extract.

#### Statistical analysis

The statistical analyses were performed using the statistical package SPSS (Statistical Package for Social Science, SPSS Inc., Chicago, IL). Analyses of variance were performed by ANOVA and significance of each group was verified with one-way analysis of variance followed by Duncan's multiple range test (P < 0.05).

### **RESULTS AND DISCUSSION**

#### Total polyphenols

Total phenolic contents for the analysed dried mushroom

samples evaluated by the Folin-Ciocalteu method are shown in Fig. 1. Results were expressed as mg GAE/g dry wt. mushroom sample. The amount of total phenolics in cultivated G. lucidum isolate was significantly higher (28.27 mg GAE/g dry wt.) than wild isolate (24.21 mg GAE/g dry wt.). Mau et al. (2005) also found the phenolic content in the range of 40.86-42.34 mg/g in case of G. tsugae. Total phenolic content in extracts of Ganoderma lucidum basidiocarps cultivated on wheat straw varied from 28.06 mg GAE/mg to 52.15 mg GAE/ mg (Cilerdzic et al., 2014). The key role of polyphenols in neutralization of free radicals has been demonstrated in many previous studies. Although there are some data indicating that mushrooms represent a poor source of phenolic compounds (Yaltirak et al., 2009), these compounds are important antioxidant agents in Ganoderma spp. (Cilerdzic et al., 2013). The content of phenolic compounds could be used as an important indicator of antioxidant capacity. It has been reported that the antioxidant activity of plant materials is well correlated with the content of their phenolic compounds (Pan et al., 2008).

#### Radical scavenging activity on DPPH and ABTS

Free radical scavenging is one of the mechanisms in inhibiting lipid oxidation commonly used to estimate antioxidant activity (Pal et al., 2013). The radical scavenging activity (RSA) of

cultivated and wild G. lucidum isolate was tested against the DPPH and ABTS. RSA on DPPH and ABTS of cultivated G. lucidum isolate varied from 10.00-81.21% and 29.34-99.45%, respectively (Fig. 2a and b) and was found to be concentration dependent. RSA on DPPH and ABTS was higher in cultivated G. lucidum isolate (81.21 and 99.45, respectively at 25 mg/mL concentration); however, it was 60.00 and 80.53, respectively at 25 mg/mL concentration for wild G. lucidum. Scavenging effects of the acetonic, methanolic and aqueous extracts from the fruiting bodies of P. salmoneostramineus (Alam et al., 2011a) and P. citrinopileatus (Alam et al., 2011b) increased with increasing concentrations. Lo (2005) found that A. bisporus, P. eryngii, P. ferulae and P. ostreatus fruit bodies scavenged DPPH radicals by 46.6-68.4 per cent at 5.0 mg/mL. Mau et al. (2005) showed that the scavenging abilities on DPPH of hot water extracts from G. tsugae were in the range of 38.8-91.2%. With the presence of radical scavenging activity, consumption of G. lucidum products might be beneficial to protect human body against oxidative damage, which can be further developed into health related degenerative illnesses. ABTS assay is an excellent tool for determining the antioxidant activity of hydrogen-donating antioxidants and of chain breaking antioxidants (Leong and Shui, 2002).

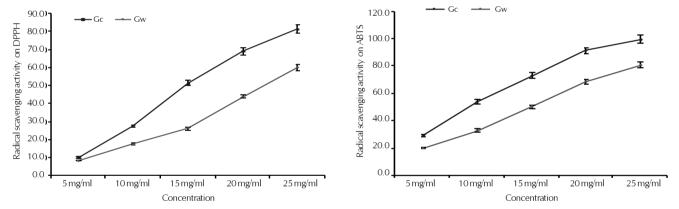
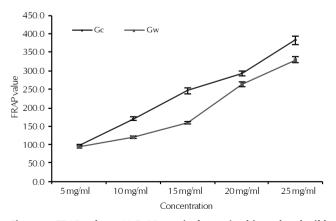


Figure 2a and b: Radical scavenging activity on DPPH and ABTS of cultivated and wild G. lucidum. All data are means of three (n = 3) independent measurements  $\pm$  standard error



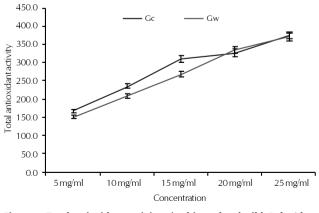


Figure 3: FRAP value ( $\mu$ M FeSO<sub>4</sub> equivalent) of cultivated and wild *G. lucidum*. All data are means of three (n = 3) independent measurements ± standard error

Figure 4: Total antioxidant activity of cultivated and wild *G. lucidum*. All data are means of three (n = 3) independent measurements  $\pm$  standard error

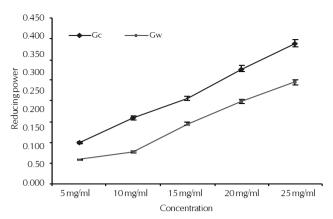


Figure 5: Reducing power of cultivated and wild *G. lucidum*. All data are means of three (n = 3) independent measurements  $\pm$  standard error

#### Ferric reducing antioxidant power (FRAP)

Both the samples showed increased FRAP with the increase in concentration (Fig. 3). At 25 mg/mL concentration, the ferric reducing power of cultivated *G. lucidum* was found to be higher (382.01  $\mu$ M FeSO<sub>4</sub> equivalent). The results revealed that *G. lucidum* possessed hydrogen-donating capacity indicating the significant reducing power.

## Total antioxidant activity

Total antioxidant activities of mushroom samples showed increased trend with increase in concentration (Fig. 4). Consistently for mushroom samples, cultivated *G. lucidum* showed higher antioxidant activity (375.74  $\mu$ M trolox equivalent) at 25 mg/mL concentration, however, it was 371.32  $\mu$ M trolox equivalent for wild *G. lucidum*. Lee et al. (2007) also reported increase in antioxidant activities of *Pleurotus citrinopileatus* with increased concentration.

#### **Reducing power**

Reducing power of *G. lucidum* was excellent and increased steadily with the increased concentration (Fig. 5). The reducing powers of cultivated *G. lucidum* were 0.40 at 25mg/mL concentration and it was significantly higher than wild isolate (0.25). Mau et al. (2005) reported higher reducing power from mature and baby Ling chih, mycelia and filtrate of *G. tsugae*. Reducing power is associated with antioxidant activity and may serve as a significant reflection of the antioxidant activity of the plants (Kumar et al., 2013).

The high reducing power exhibited by the sample might be indicative of the hydrogen donating ability of the active species present in the extracts (Shimada *et al.*, 1992). Accordingly, both samples might contain higher amounts of reductone, which could react with free radicals to stabilize and block radical chain reactions.

## Metal chelating activity

The metal chelating activity of mushroom samples on ferrous ions increased with increase in concentration (Fig. 6). The chelating activity cultivated *G. lucidum* (75.00% at 25 mg/mL concentration) was higher with wild *G. lucidum* (71.25%). The results are in accordance with the findings of Mau et. al. (2005) who reported that the hot water extracts from *G. tsugae* mature and baby Ling chih chelated 42.6 and 39.5% of ferrous

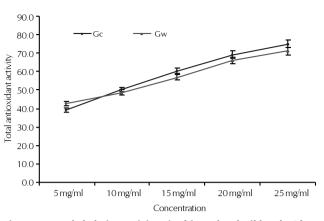


Figure 6: Metal chelating activity of cultivated and wild *G. lucidum*. All data are means of three (n = 3) independent measurements  $\pm$  standard error

ions at 20mg/ml, respectively. Chelating agent may serve as secondary anti-oxidants as they reduce redox potential and stabilize the oxidized forms of metal ions. Since ferrous ions are the most effective pro-oxidants in food system, the high ferrous ion chelating abilities of the dried mushroom samples would be beneficial. This study could provide valuable information to support *G. lucidum* as an excellent source of antioxidants in human diet.

The total phenolics and antioxidant activities of wild and cultivated form of *G. lucidum* were investigated in this study. Cultivated *G. lucidum* contained higher phenolics, higher radical scavenging activity on DPPH and ABTS, FRAP, total antioxidant activity, reducing power and metal chelating activity. High content of total phenols in cultivated *Ganoderma lucidum* might explain high antioxidant properties of cultivated *G. lucidum*. Therefore, cultivated *G. lucidum* could be a potential source of antioxidants and the consumption of mushroom might give certain level of health protection against oxidative damages.

#### REFERENCES

Alam, N., Yoon, K. N., Cha, Y. J., Kim J. H., Lee, K. R. and Lee, T. S. 2011a. Appraisal of the antioxidant, phenolic compounds concentration, xanthine oxidase and tyrosinase inhibitory activities of *Pleurotus salmoneostramineus*. Afri. J. Agric. Res. 6: 1555-1563.

Alam, N., Yoon, K. N., Lee, K. R., Kim, H. Y., Shin, P. G., Cheong C. J., Yoo, Y. B., Shim, M. J., Lee, M. W. and Lee, T. S. 2011b. Assessment of antioxidant and phenolic compound concentrations as well as xanthine oxidase and tyrosinase inhibitory properties of different extracts of *Pleurotus citrinopileatus* fruiting bodies. *Mycobio.* **39**: 12-19.

Arnao, M. B., Cano, A. and Acosta, M. 2001. The hydrophilic and lipophilic contribution to total antioxidant activity. *Food Chem.* 73: 239-244.

Babu, D. R. and Rao, G. N. 2013. Antioxidant properties and electrochemical behaviour of cultivated commercial Indian edible mushrooms. *J. Food Sci. Tech.* 50: 301-308.

**Benzie, I. and Strain, J. 1996.** The ferric reducing ability of plasma (FRAP) as a measure of antioxidant power: The FRAP assay. *Anal. Biochem.* **239**: 70-76.

Brand-Williams, W., Cuvelier, M. E. and Berset, C. 1995. Use of free radical method to evaluate antioxidant activity. *Leb. Wissen. Tech.* 

**28:** 25–30.

Chang, S. T. and Buswell, J. A. 1999. Ganoderma lucidum (Curt.: Fr.) P. Karst. Aphyllophoromycetideae)-a mushrooming medicinal mushroom. *Int. J. Med. Mushr.* **1**: 139-146.

Cilerdzic, J., Stajic, M., Vukojevic, J. and Duletic-Lausevic, S. 2013. Oxidative stress and species of genus *Ganoderma* (Higher basidiomycetes). *Int. J. Med Mushr.* **15(1):** 21-28.

Cilerdzic, J., Vukojevic, J., Stajic, M., Stanojkovic, T. and Glamoclija, J. 2014. Biological activity of Ganoderma lucidum basidiocarps cultivated on alternative and commercial substrate. J. Ethnopharm. http://dx.doi.org/10.1016/j.jep.2014.05.036i.

Dinis, T. C., Madeira, V. M. and Almeida, L. M. 1994. Action of phenolic derivatives (acetaminophen, salicylate and 5-amino salicylate) as inhibitors of membrane lipid peroxidation and as peroxyl radical scavengers. *Arch. Biochem.Biophy.* **315**: 161-169.

Huda-Faujan, N., Noriham, A., Norrakiah, A. S. and Babji, A. S. 2009. Antioxidant activity in plants methanol extract containing phenolic compounds. *Afri. J. Biotech.* 8: 484-489.

Kumar, M., Kumar, A., Dandapat, S. and Sinha M. P. 2013. Phytochemical screening and antioxidant potency of *Adhatoda vasica* and *Vitex negundo*. *The Bioscan*. **8(2)**: 727-730.

Lee, Y. L., Huang, G. W., Liang, Z. C. and Mau, J. L. 2007. Antioxidant properties of three extracts from *Pleurotus citrinopileatus*. *LWT*. **40**: 823-833.

Leong, L. P. and Shui, G. 2002. An investigation of antioxidant capacity of fruits in Singapore markets. *Food Chem.* **76**: 69-75.

Liu, G. T. 1999. Recent advances in research of pharmacology and clinical applications of *Ganoderma* P. Karst. species (Aphyllophoromycetideae) in China. *Int. J. Med. Mushr.* 1: 63-67.

**Lo, S. H. 2005**. Quality evaluation of *Agaricus bisporus, Pleurotus* eryngii, *Pleurotus ferulae* and *Pleurotus ostreatus* and their antioxidant properties during post harvest storage. Master's thesis. *National Chung-Hsing University, Taichung, Taiwan*.

Mattila, P., Salo-Vaananen, P., Konko, K., Aro, H. and Jalava, T. 2002. Basic composition and amino acid contents of mushrooms cultivated in Finland. *J. Agric. Food. Chem.* 50: 6419.

Mau, J. L., Lin, H. S. and Song, Si-Fu. 2002. Antioxidant properties of several specialty mushrooms. *Food Res. Int.* 35: 519-526.

Mau, J. L., Tsai, H. Y., Tseng, Y. H. and Huang, S. J. 2005. Antioxidant properties of hot water extracts from *Ganoderma tsugae* Murril. *LWT*. 38: 589-597.

Mishra, K. K. and Singh, R. P. 2008. Evaluation of substrate for production of *Ganoderma lucidum* (W. Curt.: Fr.) P. Karst (Aphyllophoromycetideae). *Int. J. Med. Mushr.* **10**: 379-383.

Mishra, K. K., Pal, R. S., ArunKumar, R., Chandrashekara, C., Jain, S. K. and Bhatt, J. C. 2013. Antioxidant properties of different edible mushroom species and increased bioconversion efficiency of *Pleurotus eryngii* using locally available casing materials. *Food Chem.* 138: 1557-1563.

Pal, R. S., Arunkumar, R., Chandrashekara, C., Hedau, N. K., Agrawal, P. K. and Bhatt, J. C. 2013. Total phenolic, condensed tannins, ascorbic acid contents and free radical scavenging activity in some of the underutilized horticultural crops from north-western Indian Himalayas. *The Bioscan.* 8(2): 617-621.

Pan, Y., Wang, K., Huang, S., Wang, H., Mu, X., He, C., Ji, X., Zhang, J. and Huang, F. 2008. Antioxidant activity of microwaveassisted extract of longan (*Dimocarpus longan* Lour.) peel. *Food Chem*. 106: 1264-1270.

Pochanavanich, P. S. W. 2002. Fungal chitosan production and its characterization. Lett. Appl. Microbiol. 359: 17.

**Prieto, P., Pineda, M. and Aguilar, M. 1999.** Spectrophotometric quantitation of antioxidant capacity through the formation of a phosphomolybdenum complex: Specific application to the determination of vitamin E. *Analy. Biochem.* **269**: 337-341.

Rai, R. D. 2008. Cultivation of Reishi Mushroom (Ganoderma lucidum). Folder. National Research Centre for Mushroom (ICAR), Chambaghat, Solan.

Shimada, K., Fujikawa, K., Yahara, K. and Nakamura, T. 1992. Antioxidative properties of xanthan on the autoxidation of soybean oil in cyclodextrin emulsion. J. Agric. Food Chem. 40: 945-948.

Singh, R. P., Mishra, K. K., Verma, R. C., Tandon, S. and Dubey, A. 2007b. Anti-oxidative properties of *Ganoderma lucidum* and *Cordyceps sinensis*. Mush. Res. 16(1): 19-22.

Singh, R. P., Verma, R. C., Arora, R. K., Mishra, K. K., Bhanu, C. and Singh, M. 2007a. Medicinal mushrooms of Uttaranchal with reference to Ganoderma, Auricularia and Cordyceps sinensis. In Mushroom Biology and Biotechnology (eds Rai RD, Singh SK, Yadav MC and Tewari RP), Mushroom Society of India, NRCM Chambaghat, Solan, pp. 321-324.

Singleton, V. L. and Rossi, J. A. 1965. Colorimetry of total phenolics with phosphomolybdic-phosphotungstic acid reagents. *Am. J. Enol. Viti.* 16: 144-158.

**Stamets, P. 2005.** Mycelium running: how mushrooms can help save the world. *Berkeley /Toronto: Ten Speed Press.* p. 339.

Wang, Y. Y., Khoo, K. H., Chen, S. T., Lin, C. C., Wong, C. H. and Lin, C. H. 2002. Studies on the immuno-modulating and antitumor activities of *Ganoderma lucidum* (Reishi) polysaccharides: functional and proteomic analyses of a fucose-containing glycoprotein fraction responsible for the activities. *Bioorg. Med. Chem.* **10**: 1057.

**Wasser, S. P. 2005.** Reishi or Lingzhi (*Ganoderma lucidum*). Encyclopedia of dietary supplements, Marcel Dekker, Germany, pp. 603-622.

Yaltirak, T., Aslim, B., Ozturk, S. and Alli, H. 2009. Antimicrobial and antioxidant activities of *Russula delica* Fr. Food Chem. Toxic. 47: 2052–2056.

Zhou, S. and Gao, Y. 2002. The immunomodulating effects of *Ganoderma lucidum* (Curt.: Fr.) P. Karst. (Ling Zhi, Reishi Mushroom) (Aphyllophoromycetideae). *Int. J. Med. Mushr.* 4: 1-11.

# The Bioscan An International Quarterly Journal of Life Sciences

ISSN: 0973-7049

Volume 9, Number 3 : 2014

Published as an official organ by

NATIONAL ENVIRONMENTALISTS ASSOCIATION

## CONTENTS

	CONTENTS	
A.	RESEARCH PAPER	Page
A. 1.	Taxometry and ecology of a new species of Diplozoon Nordman, 1832 from the gills of Schizothorax richardsoni,	
	inhabitants of Poonch river, Jammu and Kashmir state, India Kadambari Gupta, Neelima Gupta, Aurangzeb Anjum and D. K. Gupta	917 - 923
2.	Histopathological changes in the gills of C <i>hanna gachua</i> , an air breathing teleost after short term exposure of hostathion Jeebu Kumar Jha, Ranjana, Pankaj Kumar and A. P. MIshra —	925 - 929
3.	Mitochondrial DNA phylogeny of Indian seahorse ( <i>Hippocampus kuda</i> ) based on cytochrome B gene sequences Binod Kumar Choudhary, Wazir Singh Lakra and Mamta Choudhary—	931 - 936
4.	Influence of seed treatment chemicals and containers on seed quality of marigold during storage Tejashwi P. Kumar, A. M. Asha, J. B. Maruthi and K. Vishwanath	937 - 942
5.	Effect of different hydrolytic enzymes on germination of inter and intra specific cotton hybrids and parents H. S. Thakare, V. Kumar and Chandrakant Singh	943 - 946
6.	Isolation and characterization of thermophilic bacteria in natural hot water springs of Himachal Pradesh (India) Ambika Verma, Monika Gupta and Poonam Shirkot	947 - 952
7.	Quality evaluation and storage stability of jamun-mango blended jam Deep Shikha Sharma ———————————————————————————————————	953 - 957
8.	Effect of carbofuran on the formation of some biomolecules in brinjal ( <i>Solanum melongena</i> L.) leaf Manzoor A. Ashrafi and Goutam K. Pandit	959 - 963
9.	Studies on hardening and accimitization of micropropagated plantlets of banana cv. Grand naine Shahnawaz Ahmed, Akash Sharma, Bharat Bhushan, V. K. Wali, P. Bakshi and A. K. Singh—————————	965 - 967
10.	Morphometrics of <i>Bemisia tabaci</i> (Gennadius) (Hemiptera: Aleyrodidae) species complex from cotton Asha Thomas and Asha Gaur	969 - 971
11.	Bio-efficacy of post-emergence herbicides in transplanted rice of Chhattisgarh plains Madhulika Singh and P. R. Paikra	973 - 976
12.	Evaluation of insecticides against sucking insect pests infesting <i>BT</i> cotton BG-II T. M. Bharpoda, N. B. Patel, R. K. Thumar, N. A. Bhatt, L. V. Ghetiya, H. C. Patel and P. K. Borad ————	977 - 980
13.	Yield potential of direct seeded rice (Oryza sativa L.) as influenced by different seeding technique and weed management practices Kaushal Kumar, U. N. Shukla, Mahendra Singh, Smita Singh, Raghuvir Singh and Anil Kumar Pant———	981 - 984
14.	Impact of seed treatment chemicals on seed storability in pigeoppea [ <i>Cajanus cajan</i> (L.) Millsp.)	
15.	Shivagouda Patil, Rajendra Prasad S., Bharmaraj Badiger, Yegappa Hipparagi, Maruthi K. and Shankrayya- Deformities in some fresh water fish of river Tawi in Jammu (J&K)	
16.	Nisha Bhagat and Ravindra Kumar ————————————————————————————————————	991 - 996
17.	Amitava Basu — Comparative evaluation of novel acaricides against two spotted spider mite. <i>Tetranychus urticae</i> Koch. infesting cucumber ( <i>Cucumis sativus</i> ) under laboratory and green house conditions D. Srinivasa Reddy, R. Nagaraj, M. Pushpa Latha and Rajesh Chowdary —	997 - 1000
18.	Studies on effect of organic manures and bionoculants on vegetative and floral attributes of chrysanthemum cv. Little darling	1007 - 1003
19.	Effect of organic manure and biofertilizers on seed quality of groundnut (Arachis hypogaea L.)	1011 - 1013
20.	Competitive behaviour of component crops in sesame greengram intercropping systems under different nutrient	
		1015 - 1018



		Page
21.	Therapeutic effect of synthetic prostaglandin in the treatment of pyometra in bitches Basanti Jena, K. Sadasiva Rao, D. Das and K. C. S. Reddy —	1019 - 1021
22.	Studies on the beta cells of islets of langerhans of alloxan induced diabetic albino rats treated with alcoholic seed extract of Caesalpinia bonducella Vedavyasa Sagar and R. Nazeer Ahmed	1023 - 1029
23.	Factors influencing in vitro growth and shoot multiplication of pomegranate	1023 - 1025
24.	Studies on the seasonal histomorphological changes in the ovary of Indian major carp, Labeo rohita (Ham.)	1037 - 1042
25.	Effect of physical characters of pods and seeds of Parkia timoriana (DC.) Merr on protein contents of seeds	1043 - 1045
26.	Effects of vitamin A deficiency on the cytomorphology of hepatopancreas of <i>Paratelphusa spinigera</i> Woodmason Manjula Dutta Ray Barua, Kumud Chandra Rabha and N. K. Dutta	1047 - 1051
27.	Effect of integrated nutrient management on yield and quality of cauliflower ( <i>Brassica oleracea</i> var. <i>Botrytis</i> L.) Sangeeta Shree, Vijay Kumar Singh and Ravi Kumar —	1053 - 1058
28.	Life cycle of small salmon arab <i>Colotis amata</i> (Lepidoptera: Pieridae) Shiwani Bhatnagar, Parveen Goran and Sangeeta Singh ——————————————————————————————	
29.	Autoregressive integrated moving average (Arima) approach for prediction of rice (Oryza sativa L.) yield in India Prity Kumari, G. C. Mishra, Anil Kumar Pant, Garima Shukla and S. N. Kujur———————————————————————————————————	1063 - 1066
30.	Assessment of quality characteristics upon enzymes assisted juice extraction from plum K. Sherpa, P. Subba, S. K. Mahato, K. Ravi Kumar, B. Chhetri and P. K. Paul—	
31.	Bioefficacy of some insecticides against the greenhouse whitefly <i>Trialeurodes vaporariorum</i> , Westwood (Homoptera: Aleyrodidae) on tomato Arvind Kumar and Rajpal Singh	1073 - 1076
32.	Production of high quality embryogenic callus of rice R. Shukla, A. Dube and E. P. Koshy—	
33.	Assessment of quality characteristics upon enzymes assisted juice extraction from plum K. Sherpa, S. K. Mahato, K. Ravi Kumar, B. Chhetri, P. Subba and P. K. Paul	
34.	Impact of seed weight on germination parameters of <i>Calophyllum inophyllum</i> L.: A potential biodiesel tree species of coastal region R. Ajesh, C. M. Jijeesh, K. Vidyasagaran and Vikas Kumar	
35.	Effect of different dietary protein levels of cyclop-eeze meal on growth, survival and carcass composition of <i>Litopenaeus vannamei</i> (Boone, 1931) Bhanu Prakash. Ch., D. R. K. Reddy, T. K. Ghosh, Alok Rajak and D. Ramalingaiah	
36.	Effect of polyamines on shelf life and chilling injury of mango cv. dashehari Anju Bhat, Raj Kumari Kaul, Monica Reshi and Neeraj Gupta —	1097 - 1100
37.	Biological, morphometry and feeding potential of <i>Coccinella transversalis</i> Fabaricious D. Chakraborty and D. M. Korat	
38.	Nitrogen and phosphorus content and uptake, soil nutrient balance and soybean productivity under different levels and sources of phosphorus and plant growth regulators in sub humid Rajasthan Shanker Lal Khaswa, R. K. Dubey, R. C. Tiwari, Shailendra Singh, Bhagwan Singh Choudhary and	1107 - 1112
39.	Effect of different herbicides used in transplated rice on weed management in rice-lathyrus cropping system Biswajit Pramanick, P. S. Bera, C. C. Kund, Pintoo Bandopadhyay and Koushik Brahmachari	
40.	Incidence of mentum deformity of chironomid larvae (Dipltera: Chironomidae) prevalent in rice agro-ecosystem of Hooghly district, West Bengal: A sign of pesticide induced stress? Debnarayan Saha and Abhijit Mazumdar	
41.	Conetents of anti nutritional substances of bamboo shoots and relation of these to sensory characters of their intact and fermented forms Thiyam Mina, S. Giri and Shantibala	
42.	Effect of new herbicide molecukes on yield, soil microbial biomass and their phytotoxicity on maize (Zea mays L.) under irrigated conditions Veeresh Hatti, M. T. Sanjay, T. V. Ramachandra Prasad, K. N. Kalyana Murthy, Basavaraj Kumbar and M. K. Shruthi	
43.	Biochemical characterization of jatropha (Jatropha curcas L.) accession in eastern Himalaya, India Rakesh Kumar	
44.	Evaluation of doses of new herbicide fluazifop-P-butyl 13.4 EC for grassy weeds management in irrigated groundnut Basavaraj Kumbar, T. V. Ramachandra Prasad, K. S. Somashekar, Veeresh Hatti, M. Y. Ullash and V. Madhukumar	
45.	Effect of GA <sub>3</sub> and NAA on growth and yield of cabbage ( <i>Brassica olerac</i> ea Var. Capittata L.) cv. Pride of India Jagdeep Charasiy, M. L. Meena, H. D. Singh, A. Adarsh and P. K. Mishra—	