Influence of Super Absorbent Polymers on Infiltration Characteristics of Alfisols in Semi- Arid Region

K.S. Reddy^{1*}, Vijayalakshmi², V. Maruthi³, Nemichandrappa⁴ and B. Umesha⁵

^{1,2,3 & 5}Central Research Institute for Dryland Agriculture, Santoshnagar, Hyderabad-500 059, Telangana ⁴College of Agricultural Engineering, UAS, Raichur-584 104, Karnataka

Email: ksreddy@crida.in

ABSTRACT: Infiltration characteristics of the soil are important to understand the water dynamics in the root zone of a soil-plant system. A laboratory experiment was conducted to study the infiltration characteristics of sandy loam soil under different application rates of super absorbent polymers (SAPs). Four polymer products (P1, P2, P3 and P4) of the commercial value with different concentrations (0.25%, 0.75%, 1.25% and 1.75%) were used and compared with control (soil without polymer). Among four polymer products tested, SAP P3 showed maximum reduction (90%) in the steady state infiltration rate as compared to P1, P2 and P4 tested over different concentrations. The steady infiltration rate was decreased by 3.6 to 1.75, 4.1 to 0.4, 1.4 to 0.52 and 1.6 to 0.76 cm/hr under P1, P2, P3 and P4, respectively in the polymer concentrations of 0.25, 0.75, 1.25 and 1.75%. The infiltration data were fitted to Philip model and model parameters had the best description of the relationship between infiltration rate and application rate of super absorbent polymers in the sandy loam soil with significant reduction in saturated hydraulic conductivity (A) varying from 12.4 to 84.75%. Out of four polymers tested, P3 had more reduction capacity in the infiltration rates of sandy loam soils as compared to other SAPs.

Key words: Infiltration rate, alfisols, super absorbent polymers, Philips model, semi-arid region

Alfisols are the major soil orders in the semi-arid tropics SAT) which cover nearly 33% of the SAT region (Pathak *Et al.*, 2013). In most semi-arid regions, rainfall distribution as highly erratic with frequent dry spells within the rainy season (Reddy et al., 2012; Virmani et al., 1991). The soils Frelated constraints such as shallow depth, low water-holding capacity and coarse texture, contain low organic matter and are subjected to severe erosion, leading to poor water and fertilizer use efficiency by plants resulting to uncertainties and considerable risk to agricultural systems. Due to these constraints, the current agricultural productivity on these Soils in most SAT regions remains low (Wani et al., 2009). Pathak et al. (2009) reported that in the semi-arid alfisols, the rainfall use efficiency of the production systems ranged between 35 and 55%, thus a large percentage of annual rainfall is lost as surface runoff, evaporation and deep drainage which can be harvested and utilized for crop production. Thus, new strategies and more appropriate soil and water management systems are required to tackle water related constraints in alfisols which combine the effective conservation and utilization of soil and water resources to increase productivity.

Superabsorbent polymers (SAPs) are also called soil polymers or macromolecular polymers, which are capable of repeatedly absorbing, retaining and releasing extremely large amounts of water relative to their own weight (Linlin Yang *et al.*, 2015). Thus, they can improve water conservation in soils, prevent deep percolation and soil nutrient loss, and maximize the use efficiency of water and fertilizer (Liu and Rempe, 1997 & Beckett and Augarde, 2013). SAPs are mostly used in arid and semi-arid regions to overcome water scarcity problem. They enhance both the nutritional and water status of plants. It has been reported that they are capable of retaining water up to 500 times of their weight (can build an additional water reservoir for the plant-soil-system (Bouranis *et al.*, 1995 and Buchholz, 1998). SAPs can be efficiently used to reduce erosion, runoff and soil losses, decreasing the infiltration rates of water into the soil, and increasing the hydrophilic nature of the soil surface which aids seed germination and emergence (Roqieh Barihi *et al.*, 2013). Shahrokhian *et al.* (2013) used polymers as soil conditioners for improving the unfavorable soil condition like very high infiltration rate and concluded that, super absorbent polymers can be effectively used to reduce the infiltration rate of soil.

The application of SAPs improved physical properties of soil, water use efficiency, reduced infiltration rate, increased water holding capacity and decreased evaporation losses (Choudhary et al., 1995; Shooshtarian et al., 2012). Zhuang et al. (2013) used different concentration of SAPs from 0 to 1%, on water retention, saturated hydraulic conductivity (Ks), infiltration characteristics and water distribution profiles of a sandy soil and reported that water retention and available water capacity effectively increased with increase in SAP rate. However, infiltration was significantly reduced by increasing SAP rate, which effectively reduced water in a sandy soil leaking to a deeper layer under the plough layer. The use of cross- linked polyacrylamides was tested to increase the water holding capacity of sandy soils (Xu S.T. et al., 2014). The water stored in this way is available to plants for some considerable time. Due to the bonding effect of hydrogel molecules with sandy particles and their swellability, an improved and stable structure of the sandy soil is obtained. Polyacrylamides in soil were also able to reduce the amount of water lost from the soil through evaporation (Cannazza et al., 2014).

The application of SAPs in agriculture is generally studied by qualitative researches on the effect of polymers on crops and soil water content (Baasiri and Rvan, 1986; Yazdani *et al.*, 2007; Bai *et al.*, 2010 and Han *et al.*, 2010). However, only few quantitative researches are conducted on the redistribution of the wetted pattern and water content in soils caused by changes in the mechanical composition of soils due to the application of SAPs and on the soil water dynamics caused by the application of SAPs. Keeping these points in mind, the present study was undertaken to know the infiltration characteristics of different concentrations of super absorbent polymers (SAPs) in rainfed alfisols.

Materials and Methods

Laboratory experiments were carried out at CRIDA, Hyderabad. Four SAPs were obtained from M/S Saveer Bio-Tech Ltd, New Delhi. The trade names of the products are RDN-W, RDW-I, RDW-W and RDW-F. These products are procured for research purpose to evaluate the applicability of such products in rain water management in rainfed horticulture. For experiment purpose, the products are grenamed as P1, P2, P3 and P4 for RDN-W, RDW-I, RDW-W and RDW-F, respectively. These products were of white granules in structure and appearance, having pH value franging from 6.5-8.5, moisture holding capacity more than $\frac{1}{2}$ % by weight, absorbance of destined water form \geq 380 to $\frac{5}{5}20$ g/g.

520 g/g. The soil samples were air dried, ground and passed through 2mm sieve. The physico-chemical characteristics are given in Table 1. Five measuring cylinders of 1000 ml capacity were taken. Soil samples mixed with each SAP application rates of 0, 0.25, 0.75, 1.25 and 1.75% by weight were filled with each cylinder maintaining same compaction of 500 g soil. Infiltration of loamy sand soil was conducted in the laboratory with SAP application in different rates by weight as per the procedure suggested by Shinde and Bangal, 1992. One each 300 ml of tap water was added to each cylinder. The fall of water level was recorded at fixed time interval to calculate the infiltration rates. The above experiment was replicated 3 times for each sample of SAP. The treatments were replicated three times with each SAP and the average values were taken for analysis in physical characterization of soil with SAP.

Infiltration models

Among many models developed for monitoring the infiltration process, Philip, Horton and Kostiakov models have been studied in detail because of their simplicity and the ease of estimating their fitting parameters (Mbagwu, 1994). Reddy *et al.* (2013) had used these models to study infiltration characteristics of alfisols and concluded that, the Philip model was observed the best fitted with observed data followed by modified Kostiakov and Horton. Hence, only Philips model was chosen to study infiltration characteristics of super absorbent polymers in rainfed alfisols.

Table 1 : Physical and chemical characteristics of soil

Parameters	Value
Sand, %	84
Silt, %	12
Clay, %	4
pH	5.35
Electrical conductivity, dS/m	0.56
Bulk density, g/cc	1.63
Field capacity, %	16
Permanent wilting point, %	8.4
Infiltration capacity, cm/hr	3.5

Philip model

Philip proposed an infiltration model in 1957 and this is a process-based infiltration model. Once the soil sorptivity and soil saturated hydraulic conductivity are obtained, the Philip model can be set up (Runbin Duan, *et al.*, 2011) as given below:

$$f(t) = (S/2) t^{-1/2} + A$$
1

Where f(t) is infiltration rate (cm/hr), S is sorptivity of soil (cm), and A is a constant (cm/hr)

The above model was used to determine the co-efficients for different application rates of SAPs by using curve expert software version 2.2.

Results and Discussion

Infiltration characteristics of semi-arid alfisols with selected super absorbent polymers under different concentrations were studied and results obtained during experiment were presented in this section. The infiltration characteristics under 0.25% concentration is presented in Figure 1(a). P1 and P3 registered same initial infiltration rate of 14 cm/hr followed by P2 (13.6 cm/hr) and least was in P4 (9.2 cm/hr) observed among the selected polymers. The highest steady infiltration rate (SIR) after 120 min was observed in P2 (4 cm/hr) followed by P1 (3.6 cm/hr), P4 (1.6 cm/hr) and least was in P3 (1.4 cm/hr). The differences between infiltration rates with P1, P4 and P3 are significant (P<0.05). The time taken to achieve steady infiltration rate was least in P1 (75 min) followed by P2 (90 min), P4 (90 min) and highest was in P3 (105 min). Under 0.75% polymer concentration, the highest initial infiltration rate of 11.4 cm/hr was observed in P1 followed by P2 (11.2 cm/hr), P3 (10.2 cm/hr) and least was in P4 (8.88 cm/hr) observed among the selected polymers (Figure 1(b)). The highest steady filtration rate after 120 min was observed in P1 (2 cm/hr) followed by P4 (1.28 cm/hr),

Sale

The infiltration characteristics under 1.25% concentrations are presented in Figure 1(c). The highest initial infiltration rate 8 cm/hr was observed in P2 followed by P1 (5.4 cm/hr), P4 (4.8 cm/hr) and least was in P3 (4.6 cm/hr) among the selected polymers. The highest steady infiltration rate after 120 min was observed in P1 (1.8 cm/hr) followed by P4 (0.8 cm/hr). P3 (0.6 cm/hr) and least was in P2 (0.4 cm/hr). The time taken to achieve steady infiltration rate was minimum in P1 (60 min) followed by P3 and P4 (each 75 min) and maximum was in P2 (90 min). Under 1.75% concentration, there was no infiltration during first 15 min except in P4 (2.6 cm/hr). After 45 min, the highest initial infiltration rate (5.1 cm/hr) was observed in P1 followed by P3 (3.9 cm/ hr), P4 (1.8 cm/hr) and least was in P2 (1.6 cm/hr) among the selected polymers (Figure 1(d)). The highest steady infiltration rate after 120 min was observed in P1 (1.4 cm/ hr) followed by P4 (0.76 cm/hr), P3 (0.52 cm/hr) and least was in P2 (0.4 cm/hr). The time taken to achieve steady infiltration rate in P1 and P2 was 75 min followed by P3 and P4 (90 min). Similar results were seen in Shinde *et al.* (1992) and they reported decrease in infiltration rate with time and Rincrease in doses of Jalashakti polymer in clay loam, silty and loamy soils.

The results of steady state infiltration rate (SIR) observed at 120 min under different application rates of SAPs are presented in Table 2. The steady state infiltration rate of sandy loam was 4 cm/hr at 120 min. The results clearly indicated that, steady state infiltration rate decreased with increase in application rate. The maximum SIR (3.6 cm/hr) was observed in 0.25% followed by 2.1, 1.8 and least 1.4 cm/hr was in 0.75, 1.25 and 1.75% under P1, respectively. Under P2, the maximum SIR (4.1 cm/hr) was in 0.25 % and there was no significant change observed in 0.75-1.75% (0.4 cm/hr). The maximum SIR (1.4 cm/hr) was observed in 0.25% followed by 1.2, 0.6 and least 0.52 cm/hr was in 0.75, 1.25 and 1.75% under P3, respectively. The maximum SIR (1.6 cm/hr) was observed in 0.25 % followed by 1.28, 0.8 and least 0.76 cm/hr was in 0.75, 1.25 and 1.75% under P4, respectively. The effects of SAPs on soil infiltration capacity had close relationship with its application rates which lead more water absorbency and swelling characters. Similar results were also obtained by Zhuang (2013), and showed that water retention and available water capacity effectively increased with increase in SAPs rate. The Ks and the rate of wetting front advance and infiltration under certain infiltration was significantly reduced by increasing SAPs rate, which effectively reduced water in a sandy soil leaking to a deeper depth under the plough layer.

Table 2 : Average steady state infiltration rate (cm/hr) under different application rates of SAP

Application rate, %	Super Absorbent Polymers			
	P1	P2	Р3	P4
0.25 0.75	3.6 ± 1.25	4.1 ± 1.51	1.4 ± 1.00	1.6 ± 1.48
0.75	2.1 ± 1.25	0.4 ± 0.1	1.2 ± 1.00	1.28 ± 1.08
1.25	1.8 ± 0.54	0.4 ± 0.34	0.6 ± 0.49	0.8 ± 0.46
1.75	1.4 ± 0.52	0.4 ± 0.24	0.52 ± 0.38	0.76 ± 0.26
Control	4.0 ± 1.66	4.0 ± 1.66	4.0 ± 1.66	4.0 ± 1.66

Super Absorbent Polymers on Infiltration

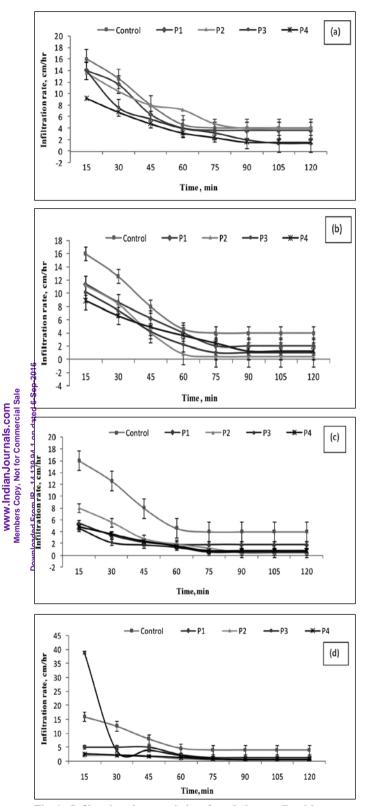
 \pm indicates standard error of mean

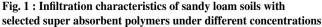
Infiltration reduction under different SAP concentrations

The results of percentage reduction in infiltration rates (cm/hr) at initial and final condition of sandy loam soil with polymers over control (without polymer) are presented in Figure 2. The percentage reduction under 0.25% concentration ranged between 12.5 and 42.5% during initial condition for P1, P2, P3 and P4 polymers, respectively. During final condition, the maximum percentage reduction was observed in P3 (87.5%) followed by P2 (65%), P4 (60%) and minimum was in P1 (10%). The maximum rate of infiltration reduction under 0.75% concentration was (44.5%) observed in P4 followed by P3 (36.25%), P2 (30%) and least was in P1 (28.75%) during initial condition and the maximum percentage

reduction was observed in P3 (90%) followed by P2 (75%), P4 (68%) and minimum was in P1 (50%) during steady state condition. The maximum rate of infiltration reduction under 1.25% concentration was 70% observed in P4 followed by P3 (65%), P2 (50%) and least was in P1 (43.75%) during initial condition and the maximum percentage reduction was observed in P3 (90%) followed by P2 (85%), P4 (80%) and minimum was in P1 (55%) during steady state condition.

The maximum rate of infiltration reduction under 1.75% concentration was 83.75% in P4 followed by P3 (75.63%), P2 (68.75%) and least was in P1 (56.25%) during initial condition and the maximum percentage reduction was observed in P3 (90%) followed by P2 (87%), P4 (81%) and





minimum was in P1 (65%) during steady state condition. It is observed that, the percentage reduction increased as polymer concentration increased from 0.25 to 1.75%. Shane Phillips (2007) showed that PAM-1011 can significantly reduce

steady-state infiltration rates in a range of relatively coarse sandy soils. Holding more soil moisture and decreasing infiltration rate will be very useful in bringing the alfisols to a good condition required for crop growth.

Estimated Philip model constants under application of SAPs

The infiltration data of different concentration of SAPs were fitted to Phillip and estimated model coefficients are presented in Table 3. The saturated hydraulic conductivity (A) in Philip's model had definite trend in the different concentration of SAPs as compared to control. The parameters of Phillip's equations suggest that the saturated hydraulic conductivity was influenced with significant reduction with increase in SAPs concentration from 0.25 to 1.75%. Under the concentration of 0.25%, the 'A' (cm/hr) value decreased by 7.07 (-12.39%), 6.91 (-14.37%), 6.84(-15.24%) and 4.86(-39.77%), respectively under P1, P2, P3 and P4 as compared to control (8.07). Under SAPs concentration of 0.75%, the 'A' value decreased by 6.10 (-24.41%), 6.09 (-24.53%), 5.42 (-32.83%) and 4.85 (-39.90%) against control (8.07) in P1, P2, P3 and P4, respectively. There was a reduction of 'A' value by 4.29 (-46.84%), 2.54 (-68.52%), 2.31 (-71.37%) and 2.15 (-73.35%) under 1.25% concentration of SAPs in P1, P2, P3 and P3 as compared to control. The same trend also observed under 1.75 % of SAPs by 3.16 (-60.84%), 1.41(-82.52%), 1.53(-81.04%) and 1.23(-84.75%) in P1, P2, P3 and P3 as compared to control. The maximum reduction in 'A' was observed in 1.75% application of rate of SAPs in semi arid sandy loam soils indicating the possible reduction in deep percolation losses in the sandy loam soils leading to more available water within root zone to the plants for their extraction.

The cause of the decrease of 'A' value may be due to the fact that, the water absorption by SAPs increased with increase in SAPs concentration and then the expansion increased the paths for infiltration of water, and secondly the viscosity of SAPs itself become bigger, which increased the resistance against the migration of water downward in the soil. These results are in line with Zhuang et al. (2013). They reported that, the increase in concentration of SAPs into sandy soil can decrease the saturated hydraulic conductivity and infiltration capacity of water into deep layer under the saturation state, and the larger the application amount, the larger is the decreased degree, which is helpful to store water within a certain arable layer. In general, the sorptivity, S, increased with increase in concentration of SAPs from 0.25 to 1.75% in all the treatments. The highest reduction (-0.91, -0.71, -0.57 and -0.52 cm/hr) was observed under 0.25, 0.75, 1.25 and 1.75%, respectively under P3 as compared to -0.49 cm/ hr in control.

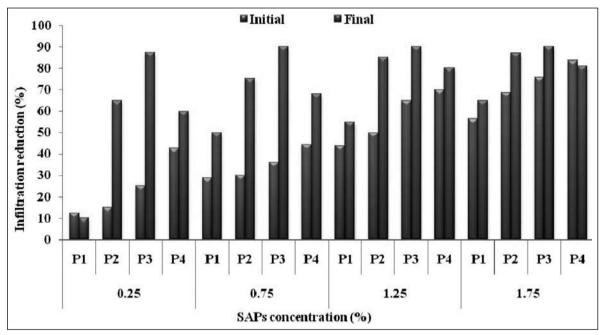


Fig. 2 : Percent reduction in the initial and final infiltration rates in sandy loam soil under different concentrations of super absorbent polymers

Table 3 : Estimated infiltration model coefficients und lifferent SAPs concentrations					
Treatments	Infiltration rate [–]	Philip constants			
		S (cm/hr)	A (cm/hr)		
Control	<i>%</i> ation	-0.49	8.07		
P1		-0.42	7.07		
P2	0.25 % centrat	-0.20	6.91		
P3	0.25 % concentratio	-0.91	6.84		
P1 P2 P3 P4	9	-0.40	4.86		

Treatments	Infiltration rate [–]	Philip constants		
		S (cm/hr)	A (cm/hr)	
Control	0.25 % concentration	-0.49	8.07	
P1		-0.42	7.07	
P2		-0.20	6.91	
P3		-0.91	6.84	
P4		-0.40	4.86	
Control	0.75 % concentration	-0.49	8.07	
P1		-0.53	6.10	
P2		-0.66	6.09	
P3		-0.71	5.42	
P4		-0.43	4.85	
Control	% ation	-0.49	8.07	
P1		-0.03	4.29	
P2	1.25 % centrati	-0.22	2.54	
P3	1.25 % concentration	-0.57	2.31	
P4		-0.23	2.15	
Control	1.75 % concentration	-0.49	8.07	
P1		-0.16	3.16	
P2		-0.10	1.41	
P3		-0.52	1.53	
P4		0.05	1.23	

Conclusions

The infiltration characteristics of the semi-arid alfisols under SAPs are very important to understand the water dynamics in the root zone and its availability to the plants. Besides this, reducing water loss through evaporation and percolation is one of the challenging tasks in semi-arid region. Therefore, super absorbent polymers (SAPs) have been used for drought management and moisture conservation within the root zone in sandy loam soils for improving the productivity in semiarid regions. The present study indicated that, the application of SAPs has decreased steady state infiltration rate (SIR) in sandy loam soil. The infiltration rates were decreased from 14 to 3.6, 13.6 to 4, 14 to 1.4 and 9.2 to 1.6 cm/hr under 0.25% in P1, P2, P3 and P4 SAPs, respectively. Under 0.75%, the SIR decreased from 11.4 to 2, 11.2 to 0.4, 10.2 to 1 and 8.8 to 1.28 in P1, P2, P3 and P4 SAPs, respectively. The SIR under 1.25% varied from 5.4 to 1.8, 8 to 0.4, 4.6 to 0.6 and 4.8 to 0.8 in P1, P2, P3 and P4 SAPs, respectively. Under 1.75%, the SIR was further reduced by 5.1 to 1.4, 2 to 0.4, 3.9 to 0.5 and 2.6 to 0.76 in P1, P2, P3 and P4 SAPs, respectively. Among all the selected polymers, P3 has maximum (90%) reduction in steady infiltration rate over the entire range of SAP application rates (0.25 to 1.75%). Thus, this study suggested that the polymer P3 can be used as soil amendment in semi-arid alfisols to reduce percolation losses leading to more availability of water for plants in the root zone.

References

Baasiri M, Rvan JM. 1986. Soil application of a hydrophilic conditioner in relation to moisture, irrigation frequency and crop growth. Communications in Soil Science and Plant Analysis, Vol.17: 573-589.

- Bai W, Zhang H, Liu B, Wu Y and Song J. 2010. Effects of superabsorbent polymers on the physical and chemical properties of soil following different wetting and drying cycles. Soil Use and Management, Vol.26: 253-260.
- Beckett CTS and C E Augarde. 2013. Prediction of soil water retention properties using pore-size distribution and porosity. Canadian Geotechnical Journal, Vol.50: 435-450.
- Bouranis DL, Theodoropoulus AG and Drossopoulus JB. 1995. Designing Synthetic Polymers as Soil Conditioners. Commun. Soil Sci. Plant Anal. Vol.26:1455-1480.
- Buchhloz FL. 1998. The Structure and Properties of Superabsorbent Poly Acrylates. In: "Modern Super-absorbent Polymer Technology", (Eds.): Buchhloz, F. L. and Graham, A. T. Wiley-VCH, New York, PP. 167-221.
- Cannazza Giuseppe, Andrea Cataldo, Egidio De Benedetto, Christian Demitri, Marta Madaghiele and Alessandro Sannino. 2014. Experimental Assessment of the Use of a Novel Superabsorbent polymer (SAP) for the Optimization of Water Consumption in Agricultural Irrigation Process. Water, Vol.6: 2056-2069.
- Choudhary MI, Shalaby AA and Al-Omran AM. 1995. Water on dated 6-Se holding affected soils as capacity and evaporation of calcareous by four synthetic polymers. Communication in Soil Science and Plant Analysis, Vol. 26: 2205-2215.
- Han Y, Yang P and Luo Y. 2010. Porosity change model for watered super absorbent polymers-treated soil. *Environmental Earth Science*, Vol.61: 1197–1205.
 Linlin Yang, Yuguo Han, Peiling Yang, Chengzhi Wang, Shengmin Yang, Shuya Kuang, Hanzheng Yuan and Congying Xiao. 2015. Effects of superabsorbent polymers on infiltration and evaporation of soil moisture under point source drin and evaporation of soil moisture under point source drip Down irrigation, Irrigation and Drainage, Vol 3:78-85.
- Liu IS and Rempe GL. 1997. Effect of organic solvents on the synthesis of super absorbents. Journal of Applied Polymer Science, Vol.64: 1345-1353.
- Mbagwu JSC. 1994. Soil physical properties influencing the fitting parameters in Philip and Kostiakov infiltration model. Internal Report. International Centre for Theoretical physics. IC/94/897.
- Pathak P, R Sudi, SP Wani and KL Sahrawat. 2013. Hydrological behavior of Alfisols and Vertisols in the semi-arid zone: Implications for soil and water management, Agricultural Water Management, Vol 118:12-21.
- Pathak P, Sahrawat KL, Wani SP, Sachan RC and Sudi R. 2009. Opportunities for water harvesting and supplemental irrigation for improving rainfed agriculture in semi-arid areas. In: Suhas P Wani, Johan Rockstrom and Theib Oweis (Eds.), Rainfed Agriculture: Unlocking the potential. CAB International, Wallingford, UK. pp.197-221.

- Reddy KS. Kumar M. Umesha B. Farooque Umar. Venkanna K. Rao I Bhaskar, Korwar GR and Venkateswarlu B. 2012. Infiltration Characteristics of Alfisols under different Plant Residue Mulches, Indian Journal of Dryland Agricultural Research and Development, Vol: 27(2):31-35.
- Rogieh Barihi, Ebrahim Panahpour and Masoud Hossein Mirzaee Beni, 2013. Super Absorbent Polymer (Hydrogel) and its Application in Agriculture, World of Sciences Journal, Vol 01(15): 223-228.
- Runbin D, Clifford BF and John, B. 2011. Field evaluation of infltration models in lawn soils. Irrigation Science, Vol.29:379-389.
- Shane Phillips. 2007. Effects of polyacrylamides on the physical properties of some light-textured soils. Thesis of Master of Applied Science. The university of Adelaide School of Earth and Environmental Sciences Waite Campus.
- Shinde MG and Bangal GB. 1992. Effect of soil conditioners on moisture retention. Indian J. Soil Conservation, Vol. 20, N0.3
- Shooshtarian S, J Abedi-Kupai and A TehraniFar. 2012. Evaluation of Application of Superabsorbent Polymers in green space of arid and semi-arid regions with emphasis on Iran, Int. J. Forest, Soil and Erosion, Vol.2(1): 24-36.
- Virmani SM, Pathak P and Ranjodh Singh. 1991. Soil-related constraints in dryland crop production in Vertisols, Alfrisols and Entisols of India. Bulletin of the Indian Society of Soil Science, Vol.15:80-95.
- Wani SP, Sreedevi TK, Rockström J and Ramakrishna YS. 2009. Rainfed agriculture - Past trend and future prospects. In: Wani SP, Rockström J and Oweis T (eds) Rain-fed agriculture: Unlocking the Potential. Comprehensive Assessment of Water Management in Agriculture Series. CAB International, Wallingford, UK, pp. 1-35.
- Xu, ST, Zhang L, McLaughlin NB, Mi JZ, Chen Q and Liu JH. 2014. Evaluation of synthetic and natural water absorbing soil amendments for potato production in a semi-arid region. Agric Eng Int: CIGR Journal, Vol.16(4): 24-34.
- Yazdani F, Allahdadi I and Akbari GA. 2007. Impact of superabsorbent polymer on yield and growth analysis of soybean (Glycine max L.) under drought stress condition. Pakistan Journal of Biological Sciences, Vol.10:4190-4196.
- Zhuang Wenhua, Longguo Li and Chao Liu, 2013. Effects of sodium polyacrylate on water retention and infiltration capacity of a sandy soil, Springer Plus, 2(Suppl 1):11-20.
- Zohre Shahrokhian, Farhad Mirzaei and Masoomehsadat Hashemitame. 2013. Supper Absorbent Polymer effect on available water-holding capacity of soils and soil water retention curve and Van Genuchten model assessment, International Journal of Agronomy and Plant Production, Vol.4(11):2856-2865.